Computational Aircraft Prototype Syntheses



Training Session 1 CAPS Overview ESP v1.19

Marshall Galbraith

galbramc@mit.edu

Bob Haimes haimes@mit.edu

Massachusetts Institute of Technology

John F. Dannenhoffer, III

jfdannen@syr.edu Syracuse University



- ESP and CAPS training
- CAPS and MDAO frameworks
- CAPS Goals
- CAPS Infrastructure
- pyCAPS Interface
- ESP UI and ParaView
- CAPS with Pointwise
- CAPS training directory structure
- Muddy cards
- Analysis tools covered by this training

ESP and CAPS Training

CAPS Download

- CAPS is distributed as part of ESP
- ESP is freely available at acdl.mit.edu/ESP
 - macOS 10.5 (and up) downloads see: OSXcatalina.txt
 - Apple M1 MACs see: AppleM1.txt
- Available as source or PreBuilt binaries
 - acdl.mit.edu/ESP/ESP.tgz (also need OpenCASCADE)
 - acdl.mit.edu/ESP/PreBuilts
- Training found in: acdl.mit.edu/ESP/Training
 - Required: overlay for ESP Rev 1.19 based on specific architecture
 - Follow instructions in TrainingUpdate.txt

ESP Training

• CAPS training assumes participants have taken ESP training or are otherwise familiar with the ESP scripting language

Galbraith

CAPS and MDAO frameworks

- Several MDAO frameworks/environments have been developed over the last couple of decades
- These tend to focus on:
 - automating overall analysis process by creating "data flows"
 - between user-supplied analyses
 - scheduling and dispatching of analysis execution
 - generation of suitable candidate designs via DOE,...
 - visualization of design spaces
 - improvements of designs via optimization
 - techniques for assessing and improving the robustness of designs

CAPS and MDAO frameworks Cont.

- "Data" that current MDAO frameworks handle are "point" quantities (possible in "small" arrays)
 - geometric parameters: length, thickness, camber,...
 - operating conditions: speed, load,...
 - performance values: cost, efficiency, range,...
- No current framework handles "field" data directly:
 - copy (same as for "point" data)
 - interpolate/evaluate
 - integrate
 - supply the derivative
- Multi-disciplinary coupling in current frameworks require that user supplies custom pairwise coupling routines

CAPS Goals

- Augment/enhance MDAO frameworks
 - Augment MDA with richer geometric information via OpenCSM
 - Enhance automation by tightly coupling analysis with geometry
 - Allow interdisciplinary analysis with "field" data transfer
 - Not replacing optimization algorithms
- Provide the tools & techniques for generalizing analysis coupling
 - multidisciplinary coupling: aeroelastic, FSI
 - multi-fidelity coupling: conceptual and preliminary design
- Provide the tools & techniques for rigorously dealing with geometry (single and multi-fidelity) in a design framework / process
 - OpenCSM connects design parameters to geometry
 - CAPS connects geometry to analysis tools
- Input and attribution driven automated (not automatic) meshing

CAPS API

- The main entry point to CAPS system is the C/C++ API
- Direct interface for MDAO framework or User
 - pyCAPS: Python interface to CAPS API
- C-Object based (not object oriented)
- Facilitates modification of Geometry/Analysis parameters
 - Geometry parameters defined with OpenCSM
 - Analysis parameters defined by AIMs
- Tracks parameter modification and dependencies
 - Modifying a geometric parameter invalidates analysis outputs

Analysis Interface Module (AIM)

- Interface between CAPS framework and analysis tools
 - Hides all of the individual analysis details (and peculiarities)
 - Does not make analysis tool a "black box"
- Shared libraries written in C/C++
 - Loaded at runtime as plugins
- Defines analysis input parameters and outputs
 - Inputs include attributed BRep with geometric-based information
- AIMs inputs/outputs can be linked
 - Transfer simple or rich data (e.g. meshes) between AIMs

GAPS Infrastructure – Multidisciplinary Coupling

User

- Defines "Bounds" on geometry to connect "field" data
- Defines which AIMs instances "field" are coupled
- Defines iteration loop

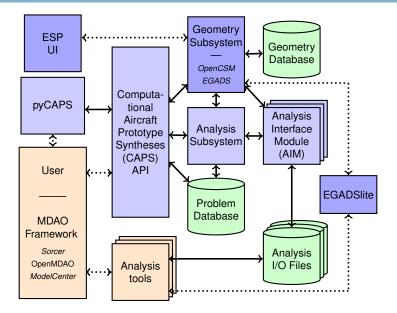
AIM Developer

- Functions to Interpolate and/or Integrate discrete data (consistent with solver)
- Functions to *reverse* differentiated Interpolate and Integrate to facilitate conservative transfer optimization

CAPS Framework

- Performs the "field" data transfer (interpolate or conservative)
- Automatically initiated in a *lazy* manner

ESP with the CAPS Infrastructure



CAPS Infrastructure – Objects

- CAPS API has 6 Object types and 56 functions
- MDAO framework/User manipulate these via CAPS API functions

Object	Description	
capsProblem	Top-level <i>container</i> for a single mission/geometry	
capsValue	Data container for parameters (scalar/vector/matrix)	
capsAnalysis	Instance of an AIM	
capsBound	Logical grouping of BRep Objects for data transfer	
capsVertexSet	Discrete representation of capsBound	
capsDataSet	"Field" data related to a capsVertexSet	

Gaps pyCAPS **Overview**

- Python interface to CAPS API
- pyCAPS objects \approx CAPS API objects
 - Nearly 1-to-1 match between interfaces
 - Some aspects "pythonized"
 - New interface with ESP 1.19 (deprecated interface still functions)
- Training examples for CAPS sessions written with pyCAPS
 - Every example could be written in ANSI C
- Equivalent C/pyCAPS example in session01 directory
 - session01/template_avl.c
 - session01/template_avl.py
- pyCAPS works with Python 3.3+
- PreBuilt ESP has Python 3.8 (some AIMs embed Python)
 - Includes minimal packages, e.g. Matplotlib
 - Install additional Python packages with pip



• MDAO framework/User has complete control over execution process

Simple	Database Construction
 Load Geometry 	 Load Geometry
• Create AIM	• Create AIM
• Set Geometry Parameter	• for_each Geometry Parameter
• Set Analysis Parameter	Set Geometry Parameterfor_each Analysis Parameter
• Execute Analysis	• Set Analysis Parameter
• Retrieve Analysis Outputs	Execute AnalysisRetrieve Analysis Outputs

AIMs Discussed in the Training

Low Fidelity	3D CFD
• AWAVE	• Cart3D
	• <u>Fun3D</u> • <u>SU²</u>
• <u>XFoil</u> Structural Analysis	Meshing Surface
 <u>masstran</u> MYSTRAN <u>NASTRAN</u> <u>ASTROS</u> linear static & modal analysis support for composites, 	 <u>Native EGADS</u> <u>AFLR4</u> Volume TetGen <u>AFLR3</u> <u>Pointwise</u>
optimization & aeroelasticity	

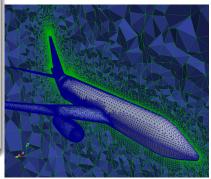
- Used to assist teaching/debugging case setup with CAPS
- Visualize bodies used by CAPS
 - Cannot change parameters or attributes
- Visualize surface meshing AIMs
- Visualize data transfer setup and significant improvements in future release



Caps Volume Mesh Visualization with ParaView

- Volume mesh visualization not supported in ESP
- ParaView freely available visualizer Download at paraview.org
- Basic tutorial for mesh visualization: lectures/basic_paraview.pdf

ParaView



Mesh Generation with Pointwise

Download Pointwise

- pointwise.com/downloads/pointwise.html Do not need License Manager
- Pointwise training license: CAPS_training_jul2021.lic
- Requires admin to install on macOS and Windows (not on Linux)
- Must tell ESP where pointwise is installed with ESPenv
- macOS: ESP119/EngSketchPad/ESPenv.sh export PATH=\$PATH:/Applications/Pointwise/PointwiseV18.4R4
- Linux: ESP119/EngSketchPad/ESPenv.sh export PATH=\$PATH:/path/to/PointwiseV18.4R4/
- Windows: ESP119\EngSketchPad\ESPenv.bat set PW_HOME="C:\Program Files\Pointwise\PointwiseV18.4R4" set PATH="%PW_HOME%\win64\bin";%PATH%

CFD calculations with SU2

Download SU2

- su2code.github.io/download.html
- Available in source or pre-compile binaries
- Must tell ESP where SU2 is installed with ESPenv

Linux and MacOS: ESP119/EngSketchPad/ESPenv.sh

• su2code.github.io/docs_v7/SU2-Linux-MacOS export SU2_RUN=/path/to/SU2/bin export PATH=\$SU2_RUN:\$PATH

export PYTHONPATH=\$SU2_RUN:\$PYTHONPATH

Windows: ESP119\EngSketchPad\ESPenv.bat

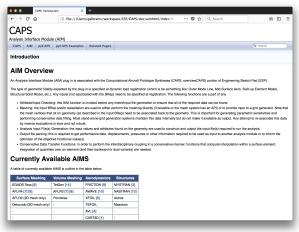
• su2code.github.io/docs_v7/SU2-Windows set SU2_RUN="C:\path\to\SU2\bin" set PATH=%SU2_RUN%;%PATH%

set PYTHONPATH=%SU2_RUN%;%PYTHONPATH%

Gaps AIM Documentation

- HTML AIM documentation (doxygen)
- Referenced throughout training

\$ESP_ROOT/doc/CAPS/CAPS_Overview.html



CAPS Training Directory Structure

```
$ESP_ROOT/training/CAPS
```

```
EGADS

ESP

data

session01, session02,...

lectures: session01.pdf, session02.pdf,...

solutions

session01, session02,...
```

- Files for meshing in EGADS directory
- Multi-analysis/fidelity OpenCSM files in ESP directory
- Lecture slides reference data directory session01/template_avl.py → \$ESP_ROOT/training/CAPS/data/session01/template_avl.py
- Lecture slides in lectures directory
- Possible exercise solutions in solutions directory

Python Language

- Participants are expected to have some programming experience
- All of CAPS training uses simple Python scripts
- Limited Python basics will be covered during the CAPS training
 - Good resource for more in depth tutorials www.w3schools.com/python

Relative to 2020 Training

- Training material covers similar topics as the 2020 training
- pyCAPS interface has been refactored as part of EnCAPS

Caps Enhanced CAPS Project

- Follow-on project funded by AFRL to enhance CAPS
 - Breaking changes in C-API (unavoidable)
 - Existing pyCAPS scripts continue to function

Current Status

- Problem directory structure containing all Analysis I/O Files
- Parent/Child replaced with explicit links
- Improved error handling and error messages (in progress)
- Refactor pyCAPS to support coming restart/recycling capabilities

Future tasks

- Restarting the same script recycles previous data
- Deprecate capsIgnore in lieu of explicit geometry removal
- Support for analysis execution
- Single UI (and integrated editor) for Geometry and Analysis

CAPS Training Sessions

- 1 CAPS Overview
- 2 CAPS Geometry
- 3 CAPS Analysis
- 4 Geometry Analysis Views
- 5 Aero Modeling
- 6 Meshing for CFD I: AFLR
- 7 Meshing for CFD II: Pointwise
- 8 CFD Analysis: Fun3D and SU2
- 9 Meshing for Structures: EGADS
- 10 Structures Analysis
- 11 Data Transfer: Loosely-Coupled Aeroelasticity

What is CAPS?

Interacting with geometry via CAPS Interacting with AIMs Geometry for Analysis Using multiple AIMs Surface/Volume meshing

Surface/Volume meshing

CFD execution

Surface meshing

Structures attributes